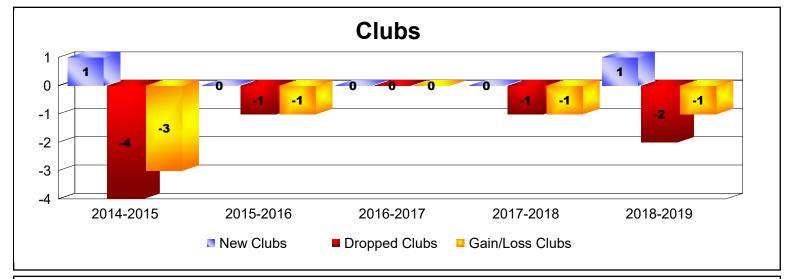
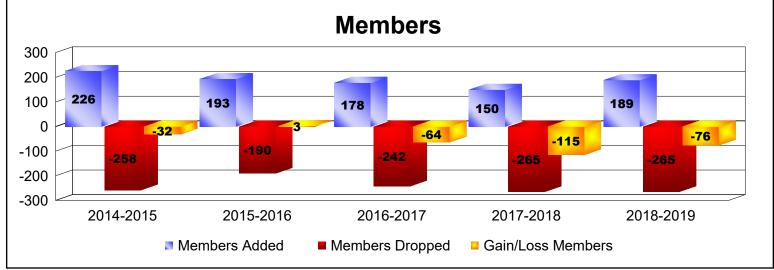
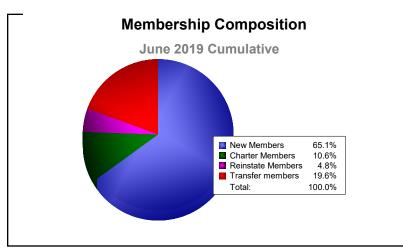
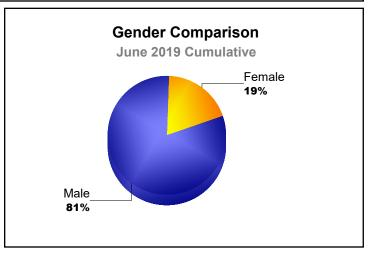
District 103CS As of June 2019 Cumulative

Year	New Clubs	Dropped Clubs	Gain/ Loss Clubs	New Members	Charter Members	Reinstate Members	Transfer Members	Total Member Added	Total Members Dropped	Gain/ Loss Members
2014-2015	1	-4	-3	156	20	3	47	226	-258	-32
2015-2016	0	-1	-1	169	0	6	18	193	-190	3
2016-2017	0	0	0	150	0	11	17	178	-242	-64
2017-2018	0	-1	-1	114	0	6	30	150	-265	-115
2018-2019	1	-2	-1	123	20	9	37	189	-265	-76
Average	0	-2	-1	142	8	7	30	187	-244	-57









MBR0065 Page 1 of 1 10/23/2019 1:29:17PM